

## MANOSTAT PRECISION PRESSURE REGULATOR SERIES MANUALLY OPERATED

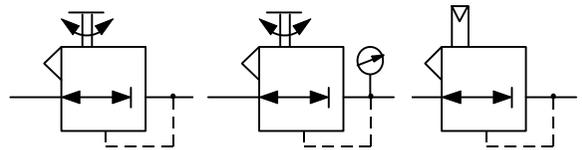
### FEATURES

- Reliable, durable
- Precise regulation
- Excellent setting sensitivity
- High relief capability
- Versatile design for varied applications

### GENERAL DESCRIPTION

The manostat precision pressure regulator series are designed for critical pressure control applications and have demonstrated outstanding reliability and durability in many thousands of applications worldwide. It is suitable for dead-end (closed load) conditions and can be supplied on its own or with a visual display dial.

Other versions include; plunger, lever operated and volume boosting air relay (see separate datasheet).



Functional Symbols

### TECHNICAL DATA

#### PNEUMATIC

- Output Signal See ordering information. Pressure range can be limited by resetting the locknuts provided
- Air Supply Oil free, dry air or other dry gases, filtered to better than 25 microns; at least 0.2bar (3psig) above output pressure to a maximum of 10bar (150psig, 1000kPa)
- Flow Capacity Up to 300Nl/min (10scfm). High relief version available (applications requiring rapid exhaust)
- Air Consumption 0.2 l/min (0.006scfm) at 1bar (15psig);  
0.3 l/min (0.01scfm) at 1.7bar (25psig);  
0.6 l/min (0.02scfm) at 4bar (60psig);  
1.2 l/min (0.04scfm) at 8bar (120psig) (typical values at maximum supply pressure)
- Response Time less than 0.2 seconds for 50% load change
- Regulation Accuracy % output change for 1bar/15psi supply pressure change at mid-range output: 0.1% (0.14bar/2-25psi), 0.05% (0.14-4bar/2-60psi), 0.02% (0.14-8bar/2-120psi)
- Sensitivity Better than 0.3mbar (0.005psi)
- Hysteresis and Repeatability Typically less than 0.05% setting at mid-range
- Temperature Effect Typically better than  $\pm 1\%$  change of full span between  $-20^{\circ}\text{C}$  and  $+70^{\circ}\text{C}$
- Connections 1/4" NPT female standard (plus two integral 1/4" NPT gauge ports); others on request

#### MODEL TYPES

- Handwheel: Basic manostat unit with pressure adjusting handwheel; mounting in any attitude, integral mounting nut supplied
- Dial manostat: Manual pressure loading unit combining a manostat regulator with a 4" diameter gauge
- DIN manostat: As above but with a DIN standard pressure gauge
- DMW: Weatherproof version of dial manostat with 100mm diameter gauge; pneumatic connections taken to lower face of casing; surface or post mounting (yoke supplied suitable for a 50mm/2" diameter post); casing is polycarbonate, grey finish to IP55
- Volume Boosting Air Relay (manual bias): Remote control of regulated pressures is possible with minimal air usage; positive or negative bias between pilot signal and regulated pressure can be set up of up to 2bar/30psig

#### PHYSICAL

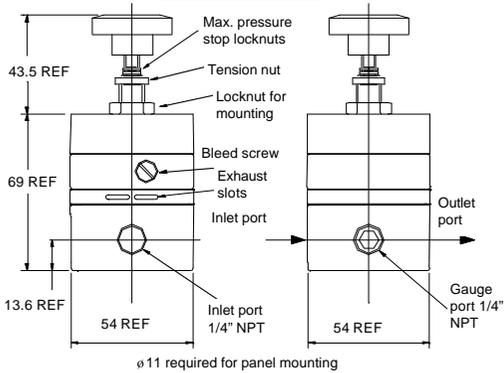
- Operating Temperature  $-20^{\circ}\text{C}$  to  $+70^{\circ}\text{C}$
- I.P. Rating IP65
- Vibration The unit is unaffected by moderate vibration
- Material of Construction Zinc diecasting passivated and epoxy painted, Beryllium copper capsule; Nitrile diaphragms

Note: a small pressure (<2psig, 0.14bar) will show at the lower end of dial manostats gauge scale (due to regulator servo operation)

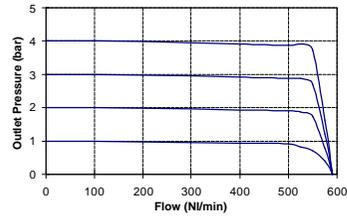
# HANDWHEEL MANOSTAT DIAGRAMS

# CHARACTERISTIC GRAPHS

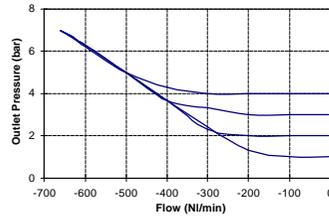
### Handwheel Manostat



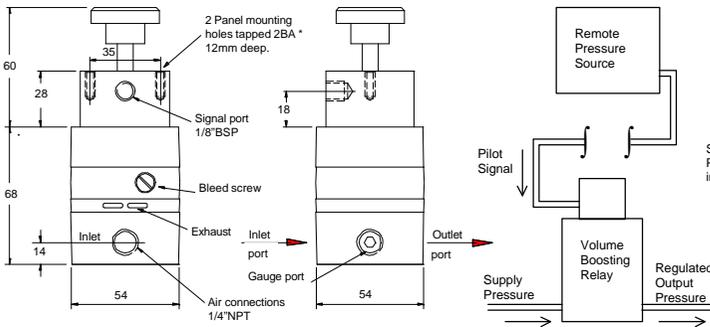
Forward Flow Characteristics  
(Supply Pressure 7bar)



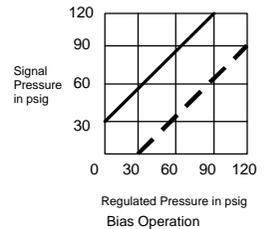
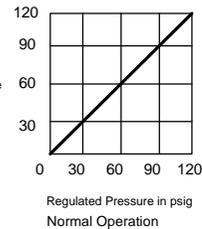
Relief Flow Characteristics  
(Supply Pressure 7bar)



### Manual Bias Relay



Manual Bias Relay



# ORDERING INFORMATION

Handwheel manostats		
Output pressure		Order code
0.14-1.7bar, 2-25psig	Standard	53100200R
	High Relief	53120200R
0.14-4bar, 2-60psig	Standard	53100300R
	High Relief	53120300R
0.14-8bar, 2-120psig	Standard	53100400R
	High Relief	53120400R

Manual bias relay		
Output pressure		Order code
0.2-1bar, 3-15psig	Standard	53220100R
	High Relief	53230100R
0.14-8bar, 2-120psig	High Relief	53220400R
	Standard	53230400R

Options to special order: Captured bleed version of handwheel manostat suitable for natural gas applications available. Factory fitting of a reduction gearbox to handwheel manostat (change "00R" to "96R"). Yoke mounting for Weatherproof Manostat (change "00R" to "10R"). Alternative pneumatic connections. Low pressure versions of standard models.



Thank you for reading this data sheet.

For pricing or for further information, please contact us at our UK Office, using the details below.



**UK Office**

**Keison Products,**

**P.O. Box 2124, Chelmsford, Essex, CM1 3UP, England.**

**Tel: +44 (0)330 088 0560**

**Fax: +44 (0)1245 808399**

**Email: [sales@keison.co.uk](mailto:sales@keison.co.uk)**

Please note - Product designs and specifications are subject to change without notice. The user is responsible for determining the suitability of this product.